Parallel Explicit Model Checking for Generalized Büchi Automata

E. Renault^{1,2,3}, A. Duret-Lutz¹, F. Kordon^{2,3}, D. Poitrenaud^{3,4}

LRDE, EPITA, Kremlin-Bicêtre, France
 Sorbonne Universités, UPMC Univ. Paris 06, France
 CNRS UMR 7606, LIP6, F-75005 Paris, France
 Université Paris Descartes, Paris, France

Abstract. We present new parallel emptiness checks for LTL model checking. Unlike existing parallel emptiness checks, these are based on an SCC enumeration, support generalized Büchi acceptance, and require no synchronization points nor repair procedures. A salient feature of our algorithms is the use of a global union-find data structure in which multiple threads share structural information about the automaton being checked. Our prototype implementation has encouraging performances: the new emptiness checks have better speedup than existing algorithms in half of our experiments.

1 Introduction

The automata-theoretic approach to explicit LTL model checking explores the product between two ω -automata: one automaton that represents the system, and the other that represents the negation of the property to check on this system. This product corresponds to the intersection between the executions of the system and the behaviors disallowed by the property. The property is verified if this product has no accepting executions (i.e., its language is empty).

Usually, the property is represented by a Büchi automaton (BA), and the system by a Kripke structure. Here we represent the property with a more concise Transition-based Generalized Büchi Automaton (TGBA), in which the Büchi acceptance condition is generalized to use multiple acceptance conditions. Furthermore, any BA can be represented by a TGBA without changing the transition structure: the TGBA-based emptiness checks we present are therefore compatible with BAs.

A BA (or TGBA) has a non-empty language iff it contains an accepting cycle reachable from the initial state (for model checking, this maps to a counterexample). An emptiness check is an algorithm that searches for such a cycle.

Most sequential explicit emptiness checks are based on a *Depth-First Search* (DFS) exploration of the automaton and can be classified in two families: those based on an enumeration of *Strongly Connected Components* (SCC), and those based on a *Nested Depth First Search* (NDFS) (see [26, 10, 24] for surveys).

Recently, parallel (or distributed) emptiness checks have been proposed [6, 2, 9, 7, 3, 4]: they are mainly based on a *Breadth First Search* (BFS) exploration

which scales better than DFS [23]. Multicore adaptations of these algorithms with lock-free data structure have been discussed, but not evaluated, by Barnat et al. [5].

Recent publications show that NDFS-based algorithms combined with the swarming technique [16] scale better in practice [13, 18, 17, 14]. As its name implies, an NDFS algorithm uses two nested DFS: a first DFS explores a BA to search for accepting states, and a second DFS is started (in post order) to find cycles around these accepting states. In these parallel setups, each thread performs the same search strategy (an NDFS) and differs only in the search order (swarming). Because each thread shares some information about its own progress in the NDFS, synchronization points (if a state is handled by multiple threads in the nested DFS, its status is only updated after all threads have finished) or recomputing procedures (to resolve conflicts a posteriori using yet another DFS) are required. So far, attempts to design scalable parallel DFS-based emptiness check that does not require such mechanisms have failed [14].

This paper proposes new parallel emptiness checks for TGBA built upon two SCC-based strategies that do not require such synchronization points nor recomputing procedures. The reason no such mechanisms are necessary is that threads only share structural information about the automaton of the form "states x and y are in the same SCC" or "state x cannot be part of a counterexample". Since threads do not share any information about the progress of their search, we can actually mix threads with different strategies in the same emptiness check. Because the shared information can be used to partition the states of the automaton, it is stored in a global and lock-free union-find data structure.

Section 2 defines TGBAs and introduces our notations. Section 3 presents our two SCC-based strategies. Finally, Section 4 compares emptiness checks based on these new strategies against existing algorithms.

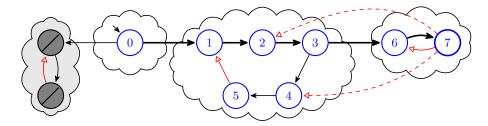
2 Preliminaries

A TGBA is a tuple $A = \langle Q, q^0, \delta, \mathcal{F} \rangle$ where Q is a finite set of states, q^0 is a designated initial state, \mathcal{F} is a finite set of acceptance marks, and $\delta \subseteq Q \times 2^{\mathcal{F}} \times Q$ is the (non-deterministic) transition relation where each transition is labelled by a subset of acceptance marks. Let us note that in a real model checker, transitions (or states) of the automata would be labeled by atomic propositions, but we omit this information as it is not pertinent to emptiness check algorithms.

A path between two states $q, q' \in Q$ is a finite and non-empty sequence of adjacent transitions $\rho = (s_1, \alpha_1, s_2)(s_2, \alpha_2, s_3) \dots (s_n, \alpha_n, s_{n+1}) \in \delta^+$ with $s_1 = q$ and $s_{n+1} = q'$. We denote the existence of such a path by $q \rightsquigarrow q'$. When q = q' the path is a *cycle*. This cycle is *accepting* iff $\bigcup_{0 < i < n} \alpha_i = \mathcal{F}$.

A non-empty set $S \subseteq Q$ is a Strongly Connected Component (SCC) iff $\forall s, s' \in S, s \neq s' \Rightarrow s \leadsto s'$ and S is maximal w.r.t. inclusion. If S is not maximal we call it a partial SCC. An SCC is accepting iff it contains an accepting cycle. The language of a TGBA A is non-empty iff there is a path from q^0 to an accepting SCC, i.e. the language of A is non-empty ($\mathcal{L}(A) \neq \emptyset$).

Fig. 1. LIVE states are numbered by their live number, dead states are stroke. Clouds represents SCC as discovered so far. The current state of the DFS is 7, and the DFS stack is represented by thick edges. All plain edges have already been explored while dashed edges are yet to be explored. Closing edges have white triangular tips.



3 Generalized Parallel Emptiness Checks

In a previous work [24] we presented sequential emptiness checks for generalized Büchi automata derived from the SCC enumeration algorithms of Tarjan [27] and Dijkstra [11], and a third one using a union-find data-structure. This section adapts these algorithms to a parallel setting.

The sequential versions of Tarjan-based and Dijkstra-based emptiness checks both have very similar structures: they explore the automaton using a single DFS to search for accepting SCCs and maintain a partition of the states into three classes. States that have not already been visited are UNKNOWN; a state is LIVE when it is part of an SCC that has not been fully explored (i.e., it is part of an SCC that contains at least one state on the DFS stack); the other states are called DEAD. A DEAD state cannot be part of an accepting SCC. Any LIVE state can reach a state on the DFS stack, therefore a transition from the DFS stack leading to a LIVE state is called a closing edge. Figure 1 illustrates some of these concepts.

These two algorithms differ in the way they propagate information about currently visited SCCs, and when they detect accepting SCCs. A Tarjan-based emptiness check propagates information during backtrack, and may only find accepting SCC when its *root* is popped. (The *root* of an SCC is the first state encountered by the DFS when entering it.) A Dijkstra-based emptiness check propagates information every time a closing edge is detected: when this happens, a partial SCC made of all states on the cycle closed by the closing edge is immediately formed. While we have shown these two emptiness checks to be comparable [24], the Dijkstra-based algorithm reports counterexamples earlier: as soon as all the transitions belonging to an accepting cycle have been seen.

A third algorithm was a variant of Dijkstra using a union-find data structure to manage the membership of each state to its SCC. Note that this data structure could be used as well for a Tarjan-based emptiness check.

Here, we parallelize the Tarjan-based and Dijkstra-based algorithms and use a (lock-free) shared union-find data structure. We rely on the *swarming* tech-

Algorithm 1: Main procedure

```
1 Shared Variables:
                                                                GET\_STATUS(q \in Q) \rightarrow Status
                                                            30
                                                                   if livenum.contains(q)
                                                            31
       A: TGBA of \langle Q, q^0, \delta, \mathcal{F} \rangle
 2
                                                                   return LIVE
                                                            32
       stop: boolean
 3
       uf: union\text{-}find \text{ of } \langle Q \cup Dead, 2^{\mathcal{F}} \rangle
                                                                   else if uf.contains(varq) \wedge
                                                            33
                                                            34
                                                                              uf.\mathtt{same\_set}(q, Dead)
                                                                     return DEAD
                                                            35
    Global Structures:
                                                            36
                                            acc: 2^{\mathcal{F}},
       struct Step \{ src: Q,
 6
                                                            37
                                                                     {\bf return} \,\, {\bf UNKNOWN}
                                           succ: 2^{\delta}
                          pos: int,
 7
       struct Transition { src: Q, acc: 2^{\mathcal{F}}
 8
 9
                                   dst: Q
                                            Tarjan,
       enum Strategy { Mixed,
10
                                Dijkstra}
                                                            38 EC(str: Strategy, tid: int)
11
                                                                   seed(tid) // Random Number Gen.
                                                            39
        enum Status { LIVE,
                                            DEAD,
12
                                                                   \mathtt{PUSH}_{str}(\emptyset, q^0)
                                                            40
                              UNKNOWN}
13
                                                                   while \neg dfs.empty() \land \neg stop
                                                            41
    Local Variales:
14
                                                                      Step \ step \leftarrow dfs.top()
                                                            42
       dfs: stack 	ext{ of } \langle Step \rangle
15
                                                                     if step.succ \neq \emptyset
                                                            43
       live: stack of \langle Q \rangle
16
                                                                        Transition \ t \leftarrow \mathbf{randomly}
                                                            44
       livenum: hashmap of \langle Q, int \rangle
17
                                                            45
                                                                            pick one off from step.succ
       pstack: stack 	ext{ of } \langle P \rangle
18
                                                            46
                                                                        switch GET_STATUS(t.dst)
                                                            47
                                                                           case DEAD
19 main(str: Strategy)
                                                            48
                                                                           skip
       stop \leftarrow \bot
20
                                                            49
                                                                           case LIVE
       uf.\mathtt{make\_set}(\langle Dead, \emptyset \rangle)
21
                                                                           UPDATE<sub>str</sub> (t.acc, t.dst)
                                                            50
       if str \neq Mixed
22
                                                                           case UNKNOWN
       \parallel EC(str, 1) \parallel \ldots \parallel EC(str, n)
                                                            \mathbf{51}
23
                                                            52
                                                                           PUSH_{str}(t.acc, t.dst)
       else
24
25
          str \leftarrow \text{Dijkstra}
                                                                      else
                                                            53
          \mathrm{EC}(str,\,1)\parallel\ldots\parallel\mathrm{EC}(str,\,\lfloor\frac{n}{2}\rfloor)
26
                                                                        POP_{str} (step)
                                                            54
          str \leftarrow Tarjan
27
         EC(str, 1+\lfloor \frac{n}{2} \rfloor) \parallel \ldots \parallel EC(str, n)
28
                                                                   stop \leftarrow \top
                                                            55
       Wait for all threads to finish
29
```

nique: each thread execute the same algorithm, but explores the automaton in a different order [16]. Furthermore, threads will use the union-find to share information about membership to SCCs, acceptance of these SCCs, and DEAD states. Note that the shared information is stable: the fact that two states belong to the same SCC, or that a state is DEAD will never change over the execution of the algorithm. All threads may therefore reuse this information freely to accelerate their exploration, and to find accepting cycles collaboratively.

3.1 Generic Canvas

Algorithm 1 presents the structure common to the Tarjan-based and Dijkstra-based parallel emptiness checks.

All threads share the automaton A to explore, a stop variable used to stop all threads as soon an accepting cycle is found or one thread detects that the whole automaton has been visited, and the union-find data-structure [20]. The union-find maintains the membership of each state to the various SCCs of the automaton, or the set of DEAD states (a state is DEAD if it belongs to the same class as the artificial Dead state). Furthermore this data structure has been extended to store the acceptance marks occurring in an SCC.

The union-find structure partitions the set $Q' = Q \cup \{Dead\}$ labeled with an element of $2^{\mathcal{F}}$ and offers the following methods:

- make_set($s \in Q'$) creates a new class containing the state s if s is not already in the union-find.
- contains ($s \in Q'$) checks whether s is already in the union-find.
- unite($s_1 \in Q'$, $s_2 \in Q'$, $acc \in 2^{\mathcal{F}}$) merges the classes of s_1 and s_2 , and adds the acceptance marks acc to the resulting class. This method returns the set of acceptance marks of resulting class. However, when the class constructed by unite contains Dead, this method always returns \emptyset . An accepting cycle can therefore be reported as soon as unite returns \mathcal{F} .
- same_set($s_1 \in Q', s_2 \in Q'$) checks whether two states are in the same class.

As suggested by Anderson and Woll [1], we implement a thread safe version of this union-find structure using *compare-and-swap* since it relies on linked lists and an hash table.

The original sequential algorithms maintain a stack of LIVE states in order to mark all states of an explored SCC as DEAD. In our previous work [24], we suggested to use a union-find data structure for this, allowing to mark all states of an SCC as dead by doing a single unite with an artificial *Dead* state. However, this notion of LIVE state (and closing edge detection) is obviously dependent on the traversal order, and will therefore be different in each thread. Consequently, each thread has to keep track locally of its own LIVE states. Thus, each thread maintains the following local variables:

- The dfs stack stores elements of type Step composed of the current state (src), the acceptance mark (acc) for the incoming transition (or \emptyset for the initial state), an identifier pos (whose use is different in Dijkstra and Tarjan) and the set succ of unvisited successors of the src state.
- The *live* stack stores all the LIVE states that are not on the *dfs* stack (as suggested by Nuutila and Soisalon-Soininen [19]).
- The hash map *livenum* associates each LIVE state to a (locally) unique increasing identifier.
- pstack holds identifiers that are used differently in the emptiness checks of this paper.

With these data structures, a thread can decide whether a state is LIVE, DEAD, or UNKNOWN (i.e., new) by first checking livenum (a local structure), and then uf (a shared structure). This test is done by GET_STATUS. Note that a state marked LIVE locally may have already been marked DEAD by another thread, thus leading to redundant work. However, avoiding this extra work would require more queries to the shared uf.

The procedure EC shows the generic DFS that will be executed by all threads. The order of the successors is chosen randomly in each thread, and the DFS stops as soon as one thread sets the stop flag. GET_STATUS is called on each reached state to decide how it has to be handled: DEAD states are ignored, UNKNOWN states are pushed on the dfs stack, and LIVE states correspond to closing edges. This generic DFS is adapted to the Tarjan and Dijkstra strategies by calling PUSH $_{str}$ on new states, UPDATE $_{str}$ on closing edges, and POP $_{str}$ when all the successors of a state have been visited by this thread.

Several parallel instances of this EC algorithm are instantiated by the main procedure, possibly using different strategies. Each instance is parameterized by a unique identifier *tid* and a *Strategy* selecting either Dijkstra or Tarjan. If main is called with the Mixed strategy, it instantiates a mix of both emptiness-checks. When one thread reports an accepting cycle or ends the exploration of the entire automaton, it sets the *stop* variable, causing all threads to terminate. The main procedure therefore only has to wait for all threads to terminate.

3.2 The Tarjan Strategy

Strategy 1 shows how the generic canvas is refined to implement the Tarjan strategy. In this algorithm, each new LIVE state is numbered with the actual number of LIVE states during the PUSH Tarjan operation. Furthermore each state is associated to a lowlink, i.e., the smallest live number of any state known to be reachable from this state. These lowlinks, whose purpose is to detect the root of each SCC, are only maintained for the states on the dfs stack, and are stored on the pstack.

These lowlinks are updated either when a closing edge is detected in the UPDATE Tarjan method (in this case the current state and the destination of the closing edge are in the same SCC) or when a non-root state is popped in POP Tarjan (in this case the current state and its predecessor on the dfs stack are in the same SCC). Every time a lowlink is updated, we therefore learn that two states belong to the same SCC and can publish this fact to the shared uf taking into account any acceptance mark between those two states. If the uf detects that the union of these acceptance marks with those already known for this SCC is \mathcal{F} , then the existence of an accepting cycle can be reported immediately.

POP Tarjan has two behaviors depending on whether the state being popped is a root or not. At this point, a state is a root if its lowlink is equal to its live number. Non-root states are transferred from the dfs stack to the live stack. When a root state is popped, we first publish that all the SCC associated to this root is DEAD, and also locally we remove all these states from live and livenum using the markdead function.

```
Strategy 1: Tarjan
                                                           Strategy 2: Dijkstra
    struct P \{ p : int \}
                                                              struct P \{ p : int, acc : 2^{\mathcal{F}} \}
 1 PUSH<sub>Tarjan</sub> (acc \in 2^{\mathcal{F}}, q \in Q)
                                                          1 PUSH<sub>Dijkstra</sub> (acc \in 2^{\mathcal{F}}, q \in Q)
       uf.\mathtt{make\_set}(q)
                                                                uf.\mathtt{make\_set}(q)
 2
                                                          2
       p \leftarrow livenum.size()
 3
                                                          3
                                                                p \leftarrow livenum.size()
       livenum.insert(\langle q, p \rangle)
 4
                                                                livenum.insert(\langle q, p \rangle)
       pstack.push(\langle p \rangle)
                                                                pstack.push(\langle dfs.size(), \emptyset \rangle)
       dfs.\mathtt{push}(\langle q, acc, p, \mathtt{succ}(q) \rangle)
                                                                dfs.\mathtt{push}(\langle q, acc, p, \mathtt{succ}(q) \rangle)
 6
                                                          6
    UPDATE Tarjan (acc \in 2^{\mathcal{F}}, d \in Q)
                                                              UPDATE Dijkstra (acc \in 2^{\mathcal{F}}, d \in Q)
 7
                                                          7
       pstack.top().p \leftarrow
                                                                dpos \leftarrow livenum.get(d)
 8
          min(pstack.top().p,
                                                                \langle r, a \rangle \leftarrow pstack.top()
 9
                                                          9
                 livenum.get(d))
10
                                                                a \leftarrow a \cup acc
                                                         10
                                                                while dpos < dfs[r].pos
       a \leftarrow uf.unite(d, dfs.top().src,
11
                                                         11
                                                                  \langle r, la \rangle \leftarrow pstack.pop()
12
                           acc)
                                                         12
      if a = \mathcal{F}
                                                                  a \leftarrow a \cup dfs[r].acc \cup la
13
                                                         13
         stop \leftarrow \top
14
                                                         14
                                                                  a \leftarrow uf.unite(d, dfs[r].src, a)
         report accepting cycle found
15
                                                                pstack.top().acc \leftarrow a
                                                         15
                                                                if a = \mathcal{F}
                                                         16
                                                         17
                                                                   stop \leftarrow \top
                                                         18
                                                                  report accepting cycle found
16 POP Tarjan (s \in Step)
                                                         19
                                                             POP_{Dijkstra} (s \in Step)
       dfs.pop()
                                                         20
                                                                dfs.pop()
17
                                                                if pstack.top().p = dfs.size()
       \langle ll \rangle \leftarrow pstack.pop()
                                                         21
18
                                                                  pstack.pop()
                                                         22
      if ll = s.pos
19
                                                                  markdead(s)
                                                         23
       markdead(s)
20
                                                                else
                                                         24
21
       else
                                                                  live.push(s.src)
                                                         25
22
         pstack.top().p \leftarrow
             min(pstack.top().p, ll)
23
         a \leftarrow uf.unite(s.src,
24
                                                         26 // Common to all strategies.
                    dfs.top().src, s.acc)
25
                                                         27 markdead(s \in Step)
         if a = \mathcal{F}
26
                                                                uf.unite(s.src, Dead)
                                                         28
            stop \leftarrow \top
27
                                                                livenum.remove(s.src)
                                                         29
            report accepting cycle found
28
                                                                while livenum.size() > s.pos
                                                         30
         live.push(s.src)
29
                                                                   q \leftarrow live.pop()
                                                         31
                                                         32
                                                                  livenum.remove(q)
```

Fig. 2. Worst cases to detect accepting cycle using only one thread. The left automaton is bad for Tarjan since the accepting cycle is always found only after popping state 1. The right one disadvantages Dijkstra since the union of the states represented by dots can be costly.



If there is no accepting cycle, the number of calls to unite performed in a single thread by this strategy is always the number of transitions in each SCC (corresponding to the lowlink updates) plus the number of SCCs (corresponding to the calls to markdead). The next strategy performs fewer calls to unite.

3.3 The Dijkstra Strategy

Strategy 2 shows how the generic canvas is refined to implement the Dijkstra strategy. The way LIVE states are numbered and the way states are marked as DEAD is identical to the previous strategy. The difference lies in the way SCC information is encoded and updated.

This algorithm maintains pstack, a stack of potential roots, represented (1) by their positions p in the dfs stack (so that we can later retrieve the incoming acceptance marks and the live number of the potential roots), and (2) the union acc of all the acceptance marks seen in the cycles visited around the potential root.

Here pstack is updated only when a closing edge is detected, but not when backtracking a non-root as done in Tarjan. When a closing edge is detected, the live number dpos of its destination can be used to pop all the potential roots on this cycle (those whose live number are greater than dpos), and merge the sets of acceptance marks along the way: this happens in $UPDATE_{Dijkstra}$. Note that the dfs stack has to be addressable like an array during this operation.

As it is presented, UPDATE Dijkstra calls unite only when a potential root is discovered not be a root (lines 10–14). In the particular case where a closing edge does not invalidate any potential root, no unite operation is performed; still, the acceptance marks on this closing edge are updated locally line 15. For instance in Figure 1, when the closing edge (7,4) is explored, the root of the right-most SCC (containing state 7) will be popped (effectively merging the two right-most SCCs in uf) but when the closing edge (7,2) is later explored no pop will occur because the two states now belong to the same SCC. This strategy therefore does not share all its acceptance information with other threads. In this strategy, the acceptance accumulated in pstack locally are enough to detect accepting cycles. However the unite operation on line 14 will also return some acceptance marks discovered by other threads around this state: this additional information is also accumulated in pstack to speedup the detection of accepting cycles.

In this strategy, a given thread only calls unite to merge two disjoint sets of states belonging to the same SCC. Thus, the total number of unite needed to build an SCC of n states is necessarily equal to n-1. This is better than the Tarjan-based version, but it also means we share less information between threads.

3.4 The Mixed Strategy

Figure 2 presents two situations on which Dijkstra and Tarjan strategies can clearly be distinguished.

The left-hand side presents a bad case for the Tarjan strategy. Regardless of the transition order chosen during the exploration, the presence of an accepting cycle is only detected when state 1 is popped. This late detection can be costly because it implies the exploration of the whole subgraph represented by a cloud.

The Dijkstra strategy will report the accepting cycle as soon as all the involved transitions have been visited. So if the transition (1,0) is visited before the transition going to the cloud, the subgraph represented by this cloud will not be visited since the counterexample will be detected before.

On the right-hand side of Fig. 2, the dotted transition represents a long path of m transitions, without acceptance marks. On this automaton, both strategies will report an accepting cycle when transition (n,0) is visited. However, the two strategies differ in their handling of transition (m,0): when Dijkstra visits this transition, it has to pop all the candidate roots $1 \dots m$, calling unite m times; Tarjan however only has to update the lowlink of m (calling unite once), and it delays the update of the lowlinks of states $0 \dots m-1$ to when these states would be popped (which will never happen because an accepting cycle is reported).

In an attempt to get the best of both worlds, the strategy called "Mixed" in Algo. 1 is a kind of *collaborative portfolio* approach: half of the available threads run the Dijkstra strategy and the other half run the Tarjan strategy. These two strategies can be combined as desired since they share the same kind of information.

Discussion. All these strategies have one drawback since they use a local check to detect whether a state is alive or not: if one thread marks an SCC as DEAD, other threads already exploring the same SCC will not detect it and will continue to perform unite operations. Checking whether a state is DEAD in the global uf could be done for instance by changing the condition of line 43 of Algo. 1 into: $step.succ \neq \emptyset \land \neg uf.same_set(step.src, Dead)$. However such a change would be costly, as it would require as many accesses to the shared structure as there are transitions in the automaton. To avoid these additional accesses to uf, we propose to change the interface of unite so it returns an additional Boolean flag indicating that one of the two states is already marked as DEAD in uf. Then whenever unite is called and the extra bit is set, the algorithm can immediately backtrack the dfs stack until it finds a state that is not marked as DEAD.

Moreover these strategies only report the existence of an accepting cycle but do not extract it. When a thread detects an accepting cycle, it can stop the others threads and can optionally launch a sequential counterexample computation [10]. Nonetheless, when performing a Dijkstra strategy the extraction can be limited to the states that are already in the union-find. The search of the accepting cycle can also be restricted to states whose projection are in the same SCC of the property automaton.

3.5 Sketch of Proof

Due to lack of space, and since the Tarjan strategy is really close to the Dijkstra strategy, we only give the scheme of a proof¹ that the latter algorithm will terminate and will report a counterexample if and only if there is an accepting cycle in the automaton.

Theorem 1. For all automata A the emptiness check terminates.

Theorem 2. The emptiness check reports an accepting cycle iff $\mathcal{L}(A) \neq \emptyset$.

The theorem 1 is obvious since the emptiness check performs a DFS on a finite graph. Theorem 2 ensues from the invariants below which use the following notations. For any thread, n denotes the size of its pstack stack. For $0 \le i < n$, S_i denotes the set of states in the same partial SCC represented by pstack[i]:

$$S_{i} = \left\{ q \in livenum \middle| \begin{array}{l} dfs[pstack[i].p].pos \leq livenum[q] \\ livenum[q] \leq dfs[pstack[i+1].p].pos \end{array} \right\} \quad \text{for } i < n-1$$

$$S_{n-1} = \left\{ q \in livenum \middle| \begin{array}{l} dfs[pstack[n-1].p].pos \leq livenum[q] \right\} \end{array}$$

The following invariants hold for all lines of algorithm 1:

Invariant 1. pstack contains a subset of positions in dfs, in increasing order.

Invariant 2. For all $0 \le i < n-1$, there is a transition with the acceptance marks dfs[pstack[i+1].p].acc between S_i and S_{i+1} .

Invariant 3. For all $0 \le i < n$, the subgraph induced by S_i is a partial SCC.

Invariant 4. If the class of a state inside the union-find is associated to $acc \neq \emptyset$, then the SCC containing this state has a cycle visiting acc. (Note: a state in the same class as Dead is always associated to \emptyset .)

Invariant 5. The first thread marking a state as DEAD has seen the full SCC containing this state.

Invariant 6. The set of DEAD states is a union a maximal SCC.

Invariant 7. If a state is DEAD it cannot be part of an accepting cycle.

These invariants establish both directions of Theorem 2: invariants 1–4 prove that when the algorithm reports a counterexample there exists a cycle visiting all acceptance marks; invariants 5–7 justify that when the algorithm exits without reporting anything, then no state can be part of a counterexample.

4 Implementation and Benchmarks

Table 1 presents the models we use in our benchmark and gives the average size of the synchronized products. The models are a subset of the BEEM benchmark [21], such that every type of model of the classification of Pelánek [22] is represented, and all synchronized products have a high number of states, transitions, and SCC. Because there are too few LTL formulas supplied by BEEM,

¹ Appendix A contains the full proof.

Table 1. Statistics about synchronized products having an empty language (\checkmark) and non-empty one (\times).

	Avg. States		Avg. Trans.		Avg. SCCs	
Model	(\checkmark)	(\times)	(\checkmark)	(\times)	(\checkmark)	(\times)
adding.4	5 637 711	7720939	10725851	14 341 202	5635309	7 716 385
bridge.3	1702938	3114566	4740247	8615971	1701048	3106797
brp.4	15630523	38474669	33580776	94561556	4674238	16520165
collision.4	30384332	101596324	82372580	349949837	347535	22677968
cyclic-sched	724400	1364512	6274289	12368800	453547	711794
elevator.4	2371413	3270061	7001559	9817617	1327005	1502808
elevator2.3	10339003	13818813	79636749	120821886	2926881	6413279
exit.3	3664436	8617173	11995418	29408340	3659550	8609674
leader-el.3	546145	762684	3200607	4033362	546145	762684
prod-cell.3	2169112	3908715	7303450	13470569	1236881	1925909

we opted to generate random formulas to verify on each model. We computed a total number of 3268 formulas.²

The presented algorithms deal with any kind of generalized Büchi automata, but there exists specialized algorithms for subclasses of Büchi automata. For instance the verification of a safety property reduces to a reachability test. Similarly, persistent properties can be translated into automata where SCC cannot mix accepting cycles with non-accepting cycles [8] and for which a simpler emptiness check exists. Our benchmark contains only non-persistent properties, requiring a general emptiness check.

Among the 3268 formulas, 1706 result in products with the model having an empty language (the emptiness check may terminate before exploring the full product). All formulas were selected so that the sequential NDFS emptiness check of Gaiser and Schwoon [15] would take between 15 seconds and 30 minutes on an four Intel(R) Xeon(R) CPUX7460@ 2.66GHz with 128GB of RAM. This 24-core machine is also used for the following parallel experiments.

All the approaches mentioned in Section 3 have been implemented in Spot [12]. The union-find structure is lock-free and uses two common optimizations: "Immediate Parent Check", and "Path Compression" [20].

The seed used to choose a successor randomly depends on the thread identifier *tid* passed to EC. Thus our strategies have the same exploration order when executed sequentially; otherwise this order may be altered by information shared by other threads.

Figure 3 presents the comparison of our prototype implementation in Spot against the cndfs algorithm implemented in LTSmin and the owcty algorithm implemented in DiVine 2.4. We selected owcty because it is reported to be the

² For a description of our setup, including selected models, formulas, and detailed results, see http://www.lrde.epita.fr/~renault/benchs/TACAS-2015/results. html.

most efficient parallel emptiness check based on a non-DFS exploration, while cndfs is reported to be the most efficient based on a DFS [14].

We generate the corresponding system automata using the version of DiVinE 2.4 patched by the LTSmin team.³ For each emptiness check, we limit the execution time to one hour: all the algorithms presented in this paper proceess the 3268 synchronized products within this limit while owcty fails over 11 cases and cndfs fails over 784 cases. DiVinE and LTSmin implement all sorts of optimizations (like state compression, caching of successors, dedicated memory allocator...) while our implementation in Spot is still at a prototype stage. So in absolute time, the sequential version of cndfs is around 3 time faster⁵ than our prototype implementation which is competitive to DiVinE. Since the implementations are different, we therefore compare the average speedup of the parallel version of each algorithm against its sequential version. The actual time can be found in the detailed results².

The left-hand side of Figure 3 shows those speedups, averaged for each model, for verified formulas (where the entire product has to be explored). First, it appears that the Tarjan strategy's speedup is always lower than those of Dijkstra or Mixed for empty products. These low speedups can be explained by contention on the shared union-find data structure during unite operations. In an SCC of n states and m edges, a thread applying the Tarjan strategy performs m unite calls while applying Dijkstra one needs only n-1 unite invocations before they both mark the whole SCC as DEAD with a unique unite call.

Second, for all strategies we can distinguish two groups of models. For adding.4, bridge.3, exit.3, and leader-election.3, the speedups are quasi-linear. However for the other six models, the speedups are much more modest: it seems that adding new threads quickly yield no benefits. A look to absolute time (for the first group) shows that the Dijkstra strategy is 25% faster than cndfs using 12 threads where it was two time slower with only one thread.

A more detailed analysis reveals that products of the first group have many small SCC (organized in a tree shape) while products of the second group have a few big SCC. These big SCC have more closing edges: the union-find data structure is stressed at every unite. This confirms what we observed for the Tarjan strategy about the impact of unite operations.

The right-hand side of Figure 3 shows speedups for violated formulas. In these cases, the speedup can exceed the number of threads since the different threads explore the product in different orders, thus increasing the probability to report an accepting cycle earlier. The three different strategies have comparable speedup for all models, however their profiles differ from cndfs on some models:

³ http://fmt.cs.utwente.nl/tools/ltsmin/#divine

⁴ This figure can be zoomed in color in the electronic version.

Note that the time measured for cndfs does not includes the on-the-fly generation of the product (it is precalculated because doing the on-the-fly product in LTSmin exhibits a bug) while the time measured for the others includes the generation of the product.

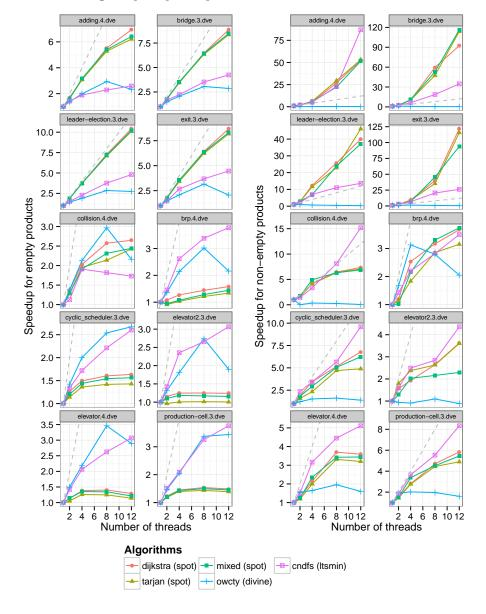


Fig. 3. Speedup of emptiness checks over the benchmark. ⁴

they have better speedups on bridge.3, exit.3, and leader-election.3, but are worse on collision.4, elevator.4 and production-cell.3. The Mixed strategy shows speedups between those of Tarjan and Dijkstra strategies.

5 Conclusion

We have presented some first and new parallel emptiness checks based on an SCC enumeration. Our approach departs from state-of-the-art emptiness checks since it is neither BFS-based nor NDFS-based. Instead it parallelizes SCC-based emptiness checks that are built over a single DFS. Our approach supports generalized Büchi acceptance, and requires no synchronization points nor repair procedures. We therefore answer positively to the question raised by Evangelista et al. [14]: "Is the design of a scalable linear-time algorithm without repair procedures or synchronisation points feasible?". Our prototype implementation has encouraging performances: the new emptiness checks have better speedup than existing algorithms in half of our experiments, making them suitable for portfolio approaches.

The core of our algorithms relies on a union-find (lock-free) data structure to share structural information between multiple threads. The use of a union-find seems adapted to this problem, and yet it has never been used for parallel emptiness checks (and only recently for sequential emptiness checks [24]): we believe that this first use might stimulate other researchers to derive new emptiness checks or ideas from it.

In some future work, we would like to investigate different variations of our algorithms. For instance could the information shared in the union-find be used to better direct the DFS performed by the Dijkstra or Tarjan strategies and help to balance the exploration of the automaton by the various threads? We would also like to implement Gabow's algorithm that we presented in a sequential context [24] in this same parallel setup. Changing the architecture, we would like to explore how the union-find data structure could be adapted to develop asynchronous algorithms where one thread could call unite without waiting for an answer. Another topic is to explore the use of SCC strengths [25] to improve parallel emptiness checks.

References

- R. J. Anderson and H. Woll. Wait-free parallel algorithms for the union-find problem. In Proc. 23rd ACM Symposium on Theory of Computing, pp. 370–380, 1994
- J. Barnat, L. Brim, and J. Chaloupka. Parallel breadth-first search LTL modelchecking. In ASE'03, pp. 106–115. IEEE Computer Society, 2003.
- 3. J. Barnat, L. Brim, and J. Chaloupka. From distributed memory cycle detection to parallel LTL model checking. In FMICS'04, vol. 133 of ENTCS, pp. 21–39, 2005.
- 4. J. Barnat, L. Brim, and P. Ročkai. A time-optimal on-the-fly parallel algorithm for model checking of weak LTL properties. In ICFEM'09, vol. 5885 of LNCS, pp. 407–425, 2009. Springer.
- 5. J. Barnat, L. Brim, and P. Ročkai. Scalable shared memory LTL model checking. STTT, 12(2):139–153, 2010.
- 6. L. Brim, I. Černá, P. Krcal, and R. Pelánek. Distributed LTL model checking based on negative cycle detection. In FSTTCS'01, pp. 96–107, 2001.

- L. Brim, I. Černá, P. Moravec, and J. Šimša. Accepting predecessors are better than back edges in distributed LTL model-checking. In FMCAD'04, vol. 3312 of LNCS, pp. 352–366. Springer, November 2004.
- 8. I. Černá and R. Pelánek. Relating hierarchy of temporal properties to model checking. In MFCS'03, vol. 2747 of LNCS, pp. 318–327, Aug. 2003. Springer.
- I. Černá and R. Pelánek. Distributed explicit fair cycle detection (set based approach). In SPIN'03, vol. 2648 of LNCS, pp. 49–73. Springer, May 2003.
- J.-M. Couvreur, A. Duret-Lutz, and D. Poitrenaud. On-the-fly emptiness checks for generalized Büchi automata. In SPIN'05, vol. 3639 of LNCS, pp. 143–158. Springer, Aug. 2005.
- 11. E. W. Dijkstra. EWD 376: Finding the maximum strong components in a directed graph. http://www.cs.utexas.edu/users/EWD/ewd03xx/EWD376.PDF, May 1973.
- A. Duret-Lutz and D. Poitrenaud. SPOT: an Extensible Model Checking Library using Transition-based Generalized Büchi Automata. In MASCOTS'04, pp. 76–83, Oct. 2004. IEEE Computer Society Press.
- S. Evangelista, L. Petrucci, and S. Youcef. Parallel nested depth-first searches for LTL model checking. In ATVA'11, vol. 6996 of LNCS, pp. 381–396. Springer, 2011.
- S. Evangelista, A. Laarman, L. Petrucci, and J. van de Pol. Improved multi-core nested depth-first search. In ATVA'12, vol. 7561 of LNCS, pp. 269–283. Springer, 2012.
- A. Gaiser and S. Schwoon. Comparison of algorithms for checking emptiness on Büchi automata. In MEMICS'09, vol. 13 of OASICS. Schloss Dagstuhl, Leibniz-Zentrum fuer Informatik, Germany, Nov. 2009.
- 16. G. J. Holzmann, R. Joshi, and A. Groce. Swarm verification techniques. IEEE Transaction on Software Engineering, 37(6):845–857, 2011.
- 17. A. Laarman and J. van de Pol. Variations on multi-core nested depth-first search. In PDMC, pp. 13–28, 2011.
- 18. A. Laarman, R. Langerak, J. van de Pol, M. Weber, and A. Wijs. Multi-core nested depth-first search. In ATVA'11, vol. 6996 of LNCS, pp. 321–335, October 2011. Springer.
- 19. E. Nuutila and E. Soisalon-Soininen. On finding the strongly connected components in a directed graph. Information Processing Letters, 49(1):9–14, Jan. 1994.
- M. M. A. Patwary, J. R. S. Blair, and F. Manne. Experiments on union-find algorithms for the disjoint-set data structure. In SEA'10, vol. 6049 of LNCS, pp. 411–423. Springer, 2010.
- 21. R. Pelánek. BEEM: benchmarks for explicit model checkers. In SPIN'07, vol. 4595 of LNCS, pp. 263–267. Springer, 2007.
- 22. R. Pelánek. Properties of state spaces and their applications. International Journal on Software Tools for Technology Transfer (STTT), 10:443–454, 2008.
- 23. J. H. Reif. Depth-first search is inherently sequential. Information Processing Letters, 20:229–234, 1985.
- E. Renault, A. Duret-Lutz, F. Kordon, and D. Poitrenaud. Three SCC-based emptiness checks for generalized Büchi automata. In LPAR'13, vol. 8312 of LNCS, pp. 668–682. Springer, Dec. 2013.
- E. Renault, A. Duret-Lutz, F. Kordon, and D. Poitrenaud. Strength-based decomposition of the property büchi automaton for faster model checking. In TACAS'13, vol. 7795 of LNCS, pp. 580–593. Springer, 2013.
- S. Schwoon and J. Esparza. A note on on-the-fly verification algorithms. In TACAS'05, vol. 3440 of LNCS, Apr. 2005. Springer.
- 27. R. Tarjan. Depth-first search and linear graph algorithms. SIAM Journal on Computing, 1(2):146–160, 1972.

This appendix is for interested reviewers and not meant for publication.

A Sketch of Proof for the Dijkstra-based Emptiness Check

To prove the Dijkstra strategy we assume that each line of algorithm 1 and strategy 2 is executed atomically. This hypothesis is realistic because (1) the union-find we use is lock-free, and (2) the only other shared variable is the *stop* variable that can also be modified using compare-and-swap instructions.

We only provide a proof of Theorem 2, since Theorem 1 is the consequence of doing a DFS.

Theorem 2. The emptiness check reports an accepting cycle iff $\mathcal{L}(A) \neq \emptyset$.

The proof uses following definitions and notations:

- A state is *locally alive* iff it is present in the local hashmap *livenum* of a thread:
- A state is *dead* iff it is present in the shared union-find structure (*uf*) and if it is in the same partition than the artificial state *Dead*;
- For any thread, n denotes the size of its pstack stack.
- For $0 \le i < n$, S_i denotes the set of states in the same partial SCC represented by pstack[i], i.e.:

$$S_{i} = \left\{ q \in livenum \middle| \begin{array}{c} dfs[pstack[i].p].pos \leq livenum[q] \\ livenum[q] \leq dfs[pstack[i+1].p].pos \end{array} \right\} \quad \text{for } i < n-1$$

Some of these definitions and notations are represented Figure 4. In the following, we prove each invariant independently. Then all these invariants are used to prove the one theorem.

Invariant 1. pstack contains a subset of positions in dfs, in increasing order.

Proof. By definition pstack holds positions of elements inside the dfs stack. So we only have to prove that they are increasing. During a $PUSH_{Dijkstra}$ operation, dfs and pstack are both enlarged and the new value pushed on the top pstack (dfs.size()) is necessarily greater than the others values of pstack (strategy 2, line 5).

Moreover, the size of pstack is only decreased during a $POP_{Dijkstra}$ (strategy 2, line 22) and during an $UPDATE_{Dijkstra}$ (strategy 2, line 12). $UPDATE_{Dijkstra}$ removes elements from pstack without removing elements from dfs, so the invariant still holds. $POP_{Dijkstra}$ removes element from dfs, but any such element of pstack is also removed.

Invariant 2. For all $0 \le i < n-1$, there is a transition with the acceptance marks dfs[pstack[i+1].p].acc between S_i and S_{i+1} . More precisely: for all $0 \le i < n-1$, there exists $\ell \in 2^{AP}$, such that $(dfs[pos-1].src, \ell, dfs[pos].acc, dfs[pos].src) \in \Delta$, with pos = pstack[i+1].p

Proof. After the first call to $\mathtt{PUSH}_{Dijkstra}$ (algorithm 1, line 39), the initial state is inserted in the stacks dfs and pstack (strategy 2, line 5–6). Then n=1 and the invariant is trivially verified. Variables pstack and dfs are also modified during $\mathtt{PUSH}_{Dijkstra}$ operations (algorithm 1, line 51). The new position inserted in pstack (strategy 2, line 5) references the state inserted in dfs (strategy 2, line 6). By definition and since n has just been increased, the state dfs[pstack[i+1].p-1].src with i=n-2, represents the top of the stack dfs before the call to $\mathtt{PUSH}_{Dijkstra}$. This state is the source of the transition computed line 43 (algorithm 1). Before line 51 (algorithm 1), pstack[n-1].p references the top element of the dfs stack. After line 51 (algorithm 1), dfs[pstack[n-1].p].src is the destination of the transition computed line 43 while dfs[pstack[n-1].p].acc is the acceptance set of this transition. Invariant 2 is therefore preserved by $\mathtt{PUSH}_{Dijkstra}$.

UPDATE $D_{ijkstra}$ and a POP $D_{ijkstra}$ can only modify pstack by doing some calls to pop but decreasing n preserves the invariant (strategy 2, line 12 and 22). Furthermore, invariant 1 ensures that pstack is a subset of positions in dfs.

Invariant 3. For all $0 \le i < n$, the subgraph induced by S_i is a partial SCC.

Proof. Here again, we only focus on lines impacting the pstack variable. After the first call to $PUSH_{Dijkstra}$, the initial state is in the dfs stack and the only element in the stack pstack references this (initial) state. Therefore the invariant is trivially verified. In the same way, after every call to $PUSH_{Dijkstra}$ (strategy ??, line 51) a partial SCC composed of a unique state is created. The invariant is then trivially verified.

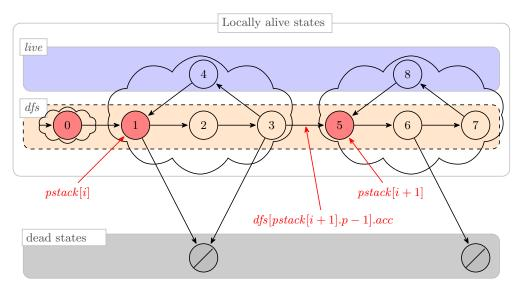


Fig. 4. Notations and definitions used in this annex.

When a closing edge is detected UPDATE Dijkstra is called (algorithm 1, line 49). At this moment the destination of the closing edge d belongs to some partial SCC S_j . If S_j is the top partial SCC (j=n-1) the size of pstack is not modified (the while loop is not entered at line 11 of strategy 2) and the invariant is preserved. If j is smaller than n-1, thanks to the invariants 2–3, there is a path between S_j and S_{n-1} and because of the considered closing edge there is also a path between S_j and S_{n-1} . As a consequence, $S_j \cup \ldots \cup S_{n-1}$ forms a partial SCC. After the execution of the while loop, pstack has been popped so that it size equals j+1, and the new S_j contains all the states of the previous union.

Invariant 4. If the class of a state inside the union-find is associated to $acc \neq \emptyset$, then the SCC containing this state has a cycle visiting acc. (Note: a state in the same class as Dead is always associated to \emptyset .)

Proof. By definition, the first call to $make_set(s)$, with $s \in Q$, associates s to \emptyset in the shared union-find (strategy 2, line 2). In the same way, all states in the same partition than the artificial state Dead are associated to \emptyset (strategy 2, line 28). In the two previous situations the invariant is trivially verified.

The acceptance set is only modified at line 15 (strategy 2). In this case, the new acceptance set results from previous unite operations (strategy 2, line 14). According to invariant 3, we know that the acceptance set passed to unite represents (a part of) acceptance set in the current SCC. For line 14 (strategy 2) we distinguish only three cases because, by definition, unite returns either \emptyset or a superset of the acceptance set given in parameter:

- the acceptance set returned by unite is \emptyset , the invariant is verified.
- the acceptance set returned by unite is equal to the parameter a. The invariant is verified.
- the acceptance set returned is a superset of the parameter a. The other acceptance marks can only come from a unite operation of other thread (strategy 2, line 14). In this case we know that there exists a cycle visiting these acceptance marks (invariant 3). The union of acceptance marks is then valid.

Invariant 5. The first thread marking a state as DEAD has seen the full SCC containing this state.

Proof. A state is marked DEAD only during the markdead operation (precisely line 28 of strategy 2). A thread can call this method only if it detects that the top of pstack is equal to the dfs size (the root for the partial SCC represented by S_i). During the unite operation with the artificial state Dead, this thread has seen all states of S_i (which is a partial SCC according to invariant 3) and all non-DEAD states (according to lines 30 to 37 of algorithm 1). Then we distinguish two cases:

- this thread is the first marking DEAD a state of this SCC. Then S_i contains all states of this SCC. Indeed, if S_i does not contains all states of the SCC, there is a state which has not been visited. Since only DEAD states are ignored, it means that another thread marked this state as DEAD: this contradicts the fact that the thread is the first marking dead a state of this SCC.
- otherwise it's not the first thread.

Invariant 6. The set of DEAD states is a union of maximal SCC.

Proof. When the first thread marks a state x as DEAD, it has seen all states and transitions of this SCC (invariant 5). Therefore it has seen all the closing edges. Since there is at least one closing edge per cycle and each closing edge causes the entire cycle to be united by $\mathtt{UPDATE}_{Dijkstra}$, all the states of all the cycles have been merged into a single class that contains x. The call to $\mathtt{markdead}$ by this first thread will therefore add a maximal SCC to the DEAD states.

When any later thread marks a state as DEAD, the resulting call to unite has no effect since all the states of this SCC have already been marked DEAD by the first thread. \Box

Invariant 7. If a state is DEAD, it cannot be part of an accepting cycle.

Proof. According to invariant 5, the first thread marking an SCC as dead has visited the whole SCC. During this exploration, all the states of all the cycles of the SCC have been merged in a single class (strategy 2, line 14) and the union-find has accumulated all the acceptance sets of the all the transitions of the SCC. When a state is about to be marked as DEAD for the first time (strategy 2, line 23), we know two things: (1) the entire SCC has been merged into a single class (proof of invariant 6), and (2) the union-find has accumulated the union X of all acceptance marks of the SCC. We necessarily have $X \neq 2^{\mathcal{F}}$ otherwise a counterexample would have been reported on line 16 (strategy 2). Consequently this SCC cannot contain an accepting cycle.

Proof of theorem 2. (\Longrightarrow) The counterexample detection can only happen at line 16 of strategy 2. This detection depends of the acceptance set at the top of the stack pstack (strategy 2, lines 15–16). From invariants 1 to 4 we know that there exists a cycle that visits all these acceptance marks. (\iff) Let us assume that the algorithm terminates without reporting a counterexample. Consider the first thread that reaches line 54: it necessarily exited the while loop because dfs was empty. Thus, this thread has marked as DEAD all descendants of the initial state that were not already marked DEAD by another thread. As a consequence, no state of the automaton can be part of a counterexample.